

GLF73910

Ultra-Efficient, I_QSmart[™] Battery Protection IC

Product Brief

DESCRIPTION

The GLF73910 is an I_QSmart[™] ultra-efficient, full battery protection switch with an accurate over charge voltage, over discharge voltage, short circuit protection for lithium-Ion/Polymer battery safety.

The over charge and discharge voltage protections keep a rechargeable battery working within the desired safe operating condition. When the battery is charged past the over voltage detection level, the GLF73910 switch opens in a preset delay time.

As the battery voltage decreases below the over discharge detection voltage level, the GLF73910 switch is turned off immediately to cut off the battery power rail, consuming an ultra-low leakage current (I_{SD}) to save the battery. In addition, when the load current reaches the I_{SC} short circuit protection level, the GLF73910 switch is turned off and will maintain the off state to avoid any serious damage to system. The short circuit delay time avoids any false trigger which might open the switch.

When a charged battery cell is connected, the GLF73910 remains in the off state and consumes an ultra-low leakage current (I_{SD}) until the V_{ON} voltage is applied to VOUT pin. Note that the GLF73910 is activated only by a V_{ON} voltage from a charger output.


FEATURES

- Over Charge Detection Voltage, Voc
 - 4.35 V_{BAT}: GLF73910-AD01, GLF73910-AD01C
 - 4.50 V_{BAT}: GLF73910-BD01
 - Monitor VBAT to release Voc: GLF73910
- Over Discharge Detection Voltage, V_{OD}: 2.80 V_{BAT}
- Load Short Circuit Protection with Delay Time to avoid a false trigger
- Activated by Applying V_{ON} to the VOUT Pin from Charger
- 1.5 A Continuous Charging Current Capability from VOUT to VBAT Pin
- Low R_{ON}: 36 mΩ Typ. @ 3.6 V_{BAT}
- Quiescent Current, I_Q = 720 nA Typ @ 3.6 V_{BAT}
- Shutdown Current, I_{SD}
 - GLF73910: 70 nA Typ @ V_{BAT} < V_{OD}
- Latch-off at Over Discharge Detection and Short Circuit Protection. Apply V_{ON} to VOUT pin to turn on again
- 0 V Battery Charging: GLF73910-AD01C
- 0.4 V Minimum Battery Voltage for Charging
- Reverse Polarity Connection Protection
- · Patent Pending Circuit Architecture
- HBM: 8 kV, CDM: 2 kV
- 0.97 mm x 0.97 mm x 0.55 mm Chip Scale Package 4 Bumps, 0.5 mm Pitch

APPLICATIONS

- BLE Wireless Earphone
- Wearables / IoT Devices

PACKAGE



0.97 mm x 0.97 mm x 0.55 mm WLCSP

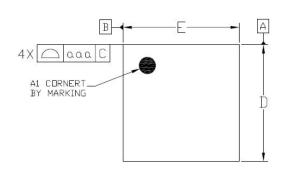
VOUT

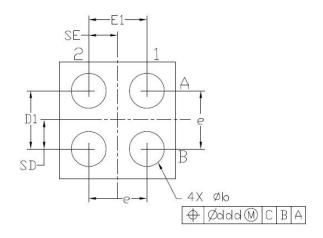
(A1)

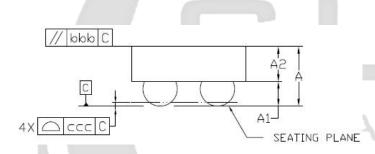
(B1 `



PACKAGE OUTLINE







Dimensional Ref.										
REF.	Min.	Nom.	Max.							
А	0.500	0.550	0.600							
Α1	0.225	0.250	0.275							
A2	0.275	0.300	0.325							
D	0.960	0.970	0.985							
Е	0.960	0.970	0.985							
D1	0.450	0.500	0.550							
E1	0.450	0.500	0.550							
Ь	0.260	0.310	0.360							
е	0.500 BSC									
SD	0.250 BSC									
SE	0.250 BSC									
Tol. of Form&Position										
999	0.10									
bbb	0.10									
CCC	0.05									
ddd	0.05									

Notes

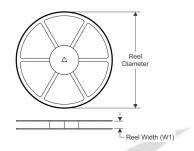
- 1. ALL DIMENSIONS ARE IN MILLIMETERS (ANGLES IN DEGREES).
- 2. DIMENSIONING AND TOLERANCING PER ANSI Y14.5M-1994.

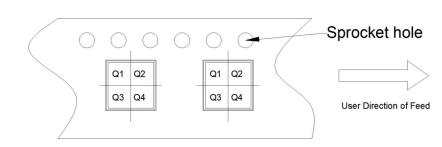


TAPE AND REEL INFORMATION

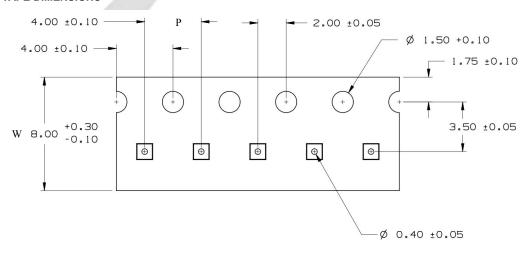
REEL DIMENSIONS

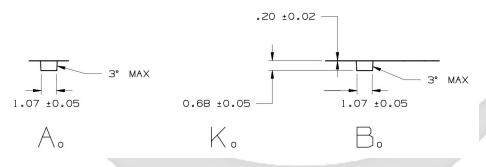
QUADRANT ASSIGNMENTS PIN 1 ORIENTATION TAPE





TAPE DIMENSIONS





Device	Package	Pins	SPQ	Reel Diameter(mm)	Reel Width W1	A0	В0	K0	Р	w	Pin1
GLF73910-AD01	WLCSP	4	3000	180	9	1.07	1.07	0.68	4	8	Q1
GLF73910-AD01C	WLCSP	4	3000	180	9	1.07	1.07	0.68	4	8	Q1
GLF73910-BD01	WLCSP	4	3000	180	9	1.07	1.07	0.68	4	8	Q1

Remark:

- A0: Dimension designed to accommodate the component width
- B0: Dimension designed to accommodate the component length
- C0: Dimension designed to accommodate the component thickness
- W: Overall width of the carrier tape
- P: Pitch between successive cavity centers